# Disturbance and recovery of salt marsh arthropod communities following BP Deepwater Horizon oil spill

Brittany D. McCall Steven C. Pennings University of Houston

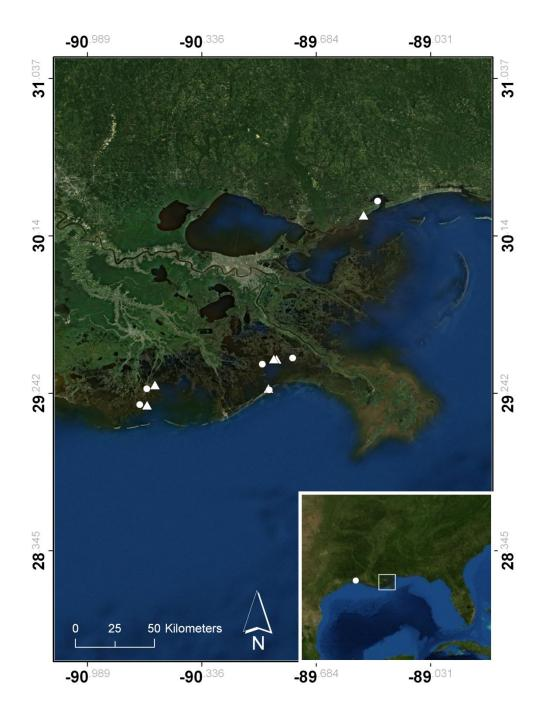












2010: 10 sites

2011: 12 sites

Control and oiled interspersed

All salt marsh with abundant Spartina alterniflora

#### Transects conducted in areas with no obvious impact









Photo: J. Sheehan

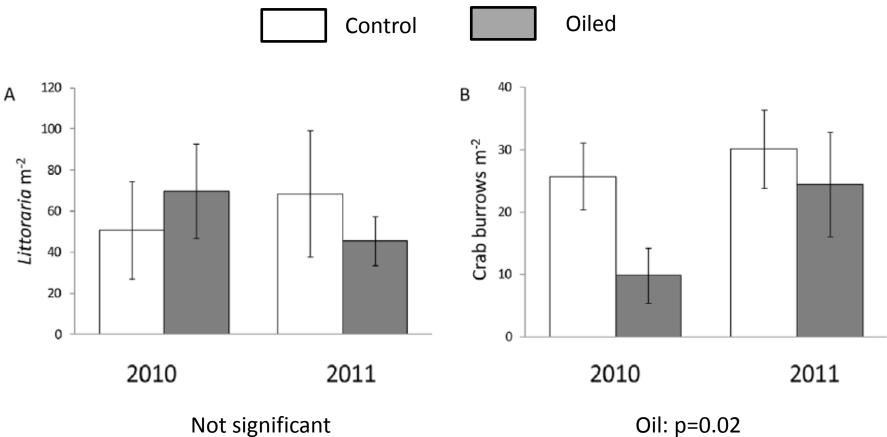
Photo: J. Sheehan

### Sites were similar

- No difference
  - Soil % organic
  - Soil % water
  - Porewater salinity
  - Live Spartina height
  - Live Spartina % cover
  - Dead Spartina % cover

- Different
  - Spartina leaf N higher at oiled sites

### Marine invertebrates



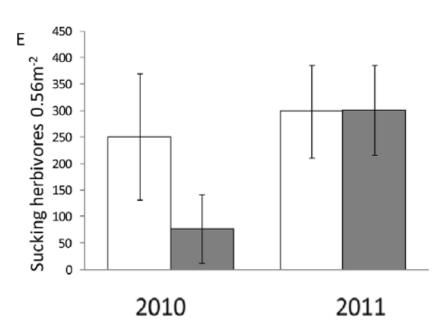
Oil: p=0.02

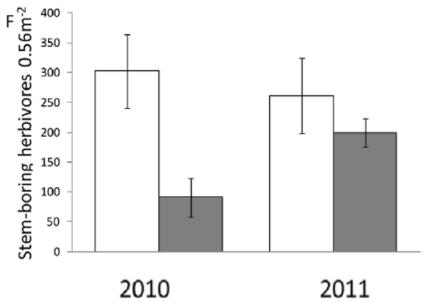
Year: p=0.07

Oil\*year: p=0.17

## Herbivores

Control Oiled





Oil: p=0.02

Year: p=0.004

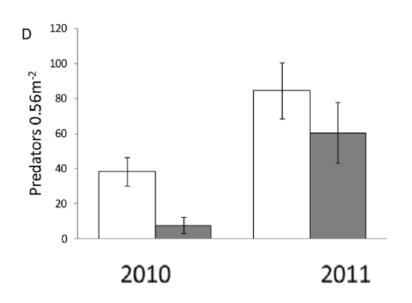
Oil\*year: p=0.03

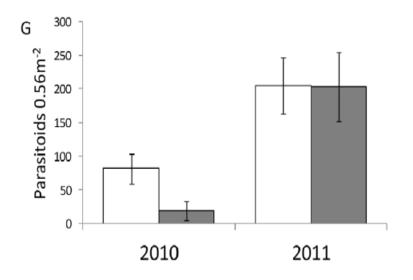
Oil: p=0.01 Year: p=0.12

Oil\*year: p=0.03

## Predators and parasitoids

Control Oiled





Oil: p=0.001

Year: p=0.0001

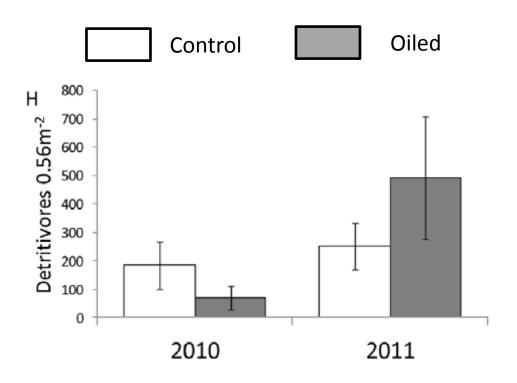
Oil\*year: p=0.02

Oil: p=0.43

Year: p=0.001

Oil\*year: p=0.45

## **Detritivores**



Not significant

